S5560QT

⋖

NONE

12-8-86

APPROVED BY 6

VGD

CHECKED BY

DRAWN BY

5560QT, 5561QT

FIGURE NUMBER

DATA

VOID

OR

RESPONSIBILITY FOR USE OF SUPERSEDED

9

CAN ASSUME

ME

CHANGE WITHOUT NOTICE

AND

DIMENSIONS ARE SUBJECT TO MANUFACTURERS TOLERANCE.

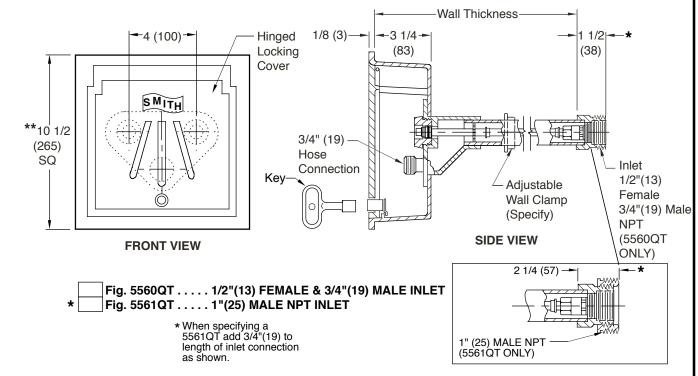
DRAWING NUMBER

LOCATION

1/4 TURN QUARTERHORSE NON-FREEZE WALL HYDRANT

BRONZE BOX TYPE "TWIN-TEMP" FOR HOT AND COLD WATER

FUNCTION: Provides positive non-freeze protection where water is required at the outside of the building. Ideal for use in food handling areas, dairies and other places where both hot and cold water are desired. The recessed box conceals the hose connection and operating mechanisms. 1/4 turn of the key allows full flow to be obtained. The locking cover prevents unauthorized use.



REGULARLY FURNISHED:

Bronze Quarter Turn Non-Freeze "Twin-Temp" Hydrant with Hose Connection, "T" Handle Key and Bronze Box with Chrome Plated Face. Inlet Size Furnished as Indicated by Figure Number Selected.

VARIATIONS:

Adjustable Wall Clamp -WC Cylinder Lock -CL 1" (25) Hose Connection -HC1 3/4"(19) Vacuum Breaker

OPTIONAL MATERIALS:

Nickel Bronze Box -NB Polished Bronze Hydrant -PB Rough Bronze Box -RB

(Self Draining Type) -H "Water" Cast On Cover -W

Wheel Handle -WH

NOTES: 1. Recommended Wall Opening 9 3/4"(250) x 9 3/4"(250).**

Installer is responsible for providing a 100% watertight positive seal at the hydrant to box interface and hydrant to wall interface. Seal all interior joints, seams, gasket seams/closures including around the hydrant box flange with an appropriate sealant recommended by a sealant manufacturer. NOTE: Jay R. Smith does not warrant the performance or life expectancy of the sealant material.

- 2. When ordering, specify wall thickness in 2"(51) increments as follows: 6(150), 8(205), 10(255), 12(305), 14(355), 16(405), 18(455), 20(510), 22(560) or 24(610). When wall clamp -WC is desired, increase wall thickness dimension by 2"(51).
- 3. For 6"(150) wall use 5560QT-SAP or 5561QT-SAP.
- 4. All Jay R. Smith hydrants are manufactured with "NO-LEAD" brazing rings and USDA approved lubricants.
- 5. When optional vacuum breaker is supplied hose must be removed to allow draining to prevent freezing.
- 6. Dimensions shown in parentheses are in millimeters.
- 7. FOR IRRIGATION PURPOSES ONLY.

R Q P N	10-16-18 8-9-16 2-1-13 8-23-11	Revised Regularly Furnished Added Note Revised Notes Rev. Variations, Notes	TBW TBW TBW TBW	CL BW CL CL	_	VOLUME CUBIC FEET	FIGURE NUMBER 5560QT, 5561QT
RFV	DATE	DESCRIPTION	BY	CKD BY			1

DRAWING NUMBER S5560QTBS

VOID DATA

OF SUPERSEDED OR

RESPONSIBILITY FOR USE

WE CAN ASSUME NO

DIMENSIONS ARE SUBJECT TO MANUFACTURERS TOLERANCE AND CHANGE WITHOUT NOTICE

NONE

12-8-86

APPROVED BY **TD**

CHECKED BY:
VGD

DRAWN BY:

5560QT, 5561QTBS

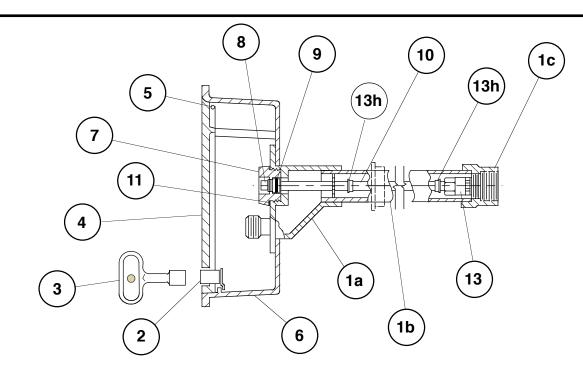
FIGURE NUMBER JAY R.
SMITH MFG. CO.

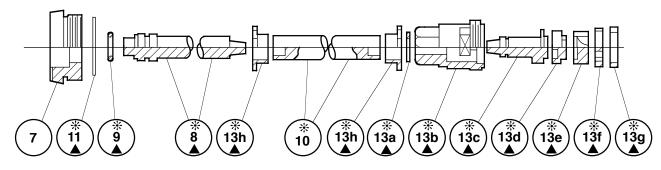
MEMBER OF MORRIS GROUP INTERNATIONAL
POST OFFICE BOX 3237
MONTGOMERY, ALABAMA 36109-0237 (USA)
TEL: 334-277-850 FAX: 334-272-7396 www.jrsmith.com



LOCATION

PARTS LIST WITH MAINTENANCE INSTRUCTIONS





- ▲ These Replacement Parts Available in HPRK-7 (2) Repair Kits
- * These Parts Accessible from Face of Hydrant by Removing Face Nut.

HYDRANT PARTS LIS ^T								
NO.	O. DESCRIPTION N		DESCRIPTION	NO.	DESCRIPTION			
1 1a 1b 1c 2 3 4 5	Head/Casing Assembly Head Casing Valve Housing Locking Device Key Cover Hinge Pins (2)	6 7 8 9 10 11 13 13a	Box Face Nut Actuator Shaft Actuator "O" Ring Operator Rod Face Nut Washer Valve Body Assembly Retaining Ring	13b 13c 13d 13e 13f 13g 13h	Valve Body Valve Actuator Nylon Thrust Washer Rotating Ceramic Disc Fixed Ceramic Disc Silicon Rubber Seal Retainer Guide (2)			

Installer is responsible for providing a 100% watertight positive seal at the hydrant to box interface and hydrant to wall interface. Seal all interior joints, seams, gasket seams/closures including around the hydrant box flange with an appropriate sealant recommended by a sealant manufacturer. NOTE: Jay R. Smith does not warrant the performance or life expectancy of the sealant material.

F E D C	8-9-16 9-22-93 9-17-92 12-8-86	Added Note Chg'd Note Chg'd to QT Style Revised	TBW EMB EMB WAS	BW BS TD	-	VOLUME CUBIC FEET	FIGURE NUMBER 5560QT, 5561QTBS
RFV	DATE	DESCRIPTION	BY	CKD BY			ĺ