80e09

4

NONE

04/20/01

CR

3

IGURE IUMBER

AND CHANGE

OR VOID DATA

SUPERSEDED

Р

USE

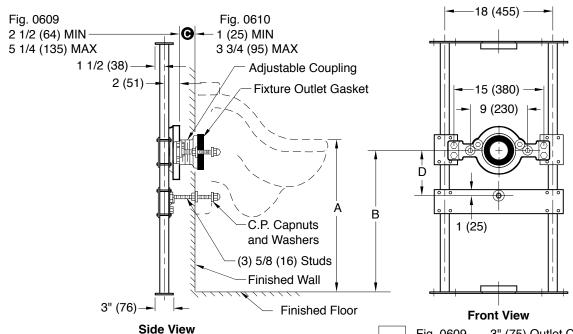
WE CAN ASSUME NO RESPONSIBILITY



LOCATION

LABOR SAVER® URINAL SUPPORTS FOR OFF-THE-FLOOR URINALS

WITH SUPPORTING STUDS AND ADJUSTABLE COUPLING FOR BLOWOUT URINALS



NOTE: The rough-in dimensions listed on this drawing are based on current information available to Jay R. Smith by the fixture manufacturers. We recommend that you verify these dimensions with the fixture manufacturer. We will not accept responsibility for rough-in dimension changes by the fixture manufacturer.

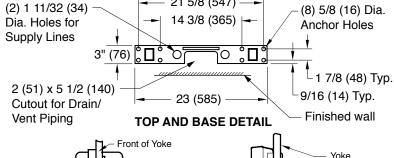
NOTE: The water closet gasket regularly furnished is made of molded neoprene and designed to fit water closet outlet dimensions and configurations shown in ANSI Standard A112.19.2M-1982, Figure 13B. If gasket is not found to be compatible to fixture due to nonconformance of said fixture to ANSI A112.19.2M, then fixture manufacturer shall be consulted for a suitable gasket recommendation. Jay R. Smith assumes no liability for connections to fixtures which do not conform to these standards.

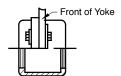
NOTE: Dimensions shown in parenthesis are in millimeters.

● NOTE: *This dimension can be increased when fixture support is to be installed behind the wall (specify when required and wall thickness).

Fig. 0609 . . . 3" (75) Outlet Connection Fig. 0610 . . . 4" (100) Outlet Connection

21 5/8 (547) -





DETAIL OF COLLAR AND YOKE ASSEMBLY Fig. 0609 3" (75) Outlet Connection



4" (100) Outlet Connection

FIXTURE MFG.	FIXTURE NAME	NUMBER	SIZE	Α	В	D

DСВ	9-27-10	Updated Logo Added ® to LABOR SAVER Changed per George Flegel	JJ RN JJ	TW CL AM		VOLUME CUBIC FEET	FIGURE NUMBER 0609. 0610
REV.	DATE	DESCRIPTION	BY	CKD. BY	1		0000, 0010